

## Cafeteria Folding Tables

For Indoor Cafeterias for Schools, Colleges, Univerisities, Staff Cafeterias and Factory Cafeterias. These tables are foldable and mobile for conversion of space for other uses such as a Gymnasium or Assembly Hall when required. Tables and Stools come together as a one time investment.

### **DHEENSAY**







# A one time investment in Stools and Tables

Never will the need occur to purchase both items seperately. Having Seats and Tables as a Singular unit means easier movement and quicker set up times. Requires no need for arrangement, stacking and heavy lifting. Cost are reduced as compared with Modular units of Chairs and Tables

## Superior Standards & Safety

Our tables are originally built for the purpose of students 12 and below, thus resulting in greater safety standards than adults. Rounded Table Top Edges, Durable Materials such as our 1500 pound load capacity for stools and Marine Grade MDF Tops are just some of the key standards we incorporate in our design that lacks in safety and standards today.





## Operation, Ease & Cost

Cleaning of floors becomes easier with mopping. Cost of labour is reduced and operaion time kept to a minimum for set ups of various types in any locality. Tables are operational with a few simple steps that are user friendly and work at ease with our special folding mechanism. No more heavy lifting.

Staff too are kept to a bare minimum of 2 - 5 personnel capable of handling 15 - 50 units within minutes for set up



#### **CAFETERIA FOLDING TABLES 12 SEATER**

Open Dimensions (mm) Folded Dimensions(mm)



1460W x 3663L

Model No	Use	Seat & Top (mm)	Weight
CFT 12 C	Children	Seat 350H / Top 610H	101 Kilogram
CFT 12 P	Primary	Seat 382H / Top 686H	114 Kilograms
CFT 12 A	Adult	Seat 455H / Top 760H	126 Kilograms

#### **Specifications**

16mm Marine Grade MDF Tops with Rounded Edges
ABS Edgings for Table Tops
ABS Stools with 1500 pounds psi of pressure
31mm Round Construction Grade Tubing 1.4mm thickness
Black Textured Oven Baked Epoxy Finish

Nylon Bushes with Caps
11mm Round Solid Rod Locking Mechanism
100mm Polyurethane Wheels

#### **Features**

Foldable for storage and movement
Mobile for placement in any locality
Easy assembly with minimal crew for operation
Foldable for storage and movement
Converst space into various usages quickly
Requires minimal crew for set up (2 - 5 personnel)

Rounded Table Top edges for Safety
Easy entry and exit for occupants to stools
Loose Chairs placeble at table ends
2 safety locks
Non collapsing feature while openning

#### **Options**

Table Tops in 18mm Solid Plywood with High Pressure Laminate Stool Colours in either Yellow, Green or Black

#### **CAFETERIA FOLDING TABLES 8 SEATER**

Open Dimensions (mm)



Folded Dimensions (mm)

1460W x 2442L

Model No		Seat & Top (mm)	Weight
CFT 8 C	Children	Seat 350H / Top 610H	75 Kilograms
CFT 8 P	Primary	Seat 382H / Top 686H	86 Kilograms
CFT 8 A	Adult	Seat 455H / Top 760H	97 Kilograms

#### **Specifications**

16mm Marine Grade MDF Tops with Rounded Edges Nylon Bushes with Caps
ABS Edgings for Table Tops 11mm Round Solid Rod Locking Mechanism
ABS Stools with 1500 pounds psi of pressure
31mm Round Construction Grade Tubing 1.4mm thickness
Black Textured Oven Baked Epoxy Finish

#### **Features**

Foldable for storage and movement
Mobile for placement in any locality
Easy assembly with minimal crew for operation
Foldable for storage and movement
Converst space into various usages quickly
Requires minimal crew for set up (2 - 5 personnel)

Rounded Table Top edges for Safety
Easy entry and exit for occupants to stools
Loose Chairs placeble at table ends
2 safety locks

Non collapsing feature while openning

#### **Options**

Table Tops in 18mm Solid Plywood with High Pressure L€ Oven Baked Epoxy Colour Stool Colours in either Yellow, Green or Black

